## C. FIRST-TIME, FIRST-YEAR ADMISSION

## C1-C2: Applications

- **C1 First-time, first-year students:** Provide the number of degree-seeking, first-time, first-year students who applied, were admitted, and enrolled (full- or part-time) in **Fall 2023**.
  - · Include early decision, early action, and students who began studies during summer in this cohort.
  - Applicants should include only those students who fulfilled the requirements for consideration for admission (i.e., who completed actionable applications) and who have been notified of one of the following actions: admission, non-admission, placement on waiting list, or application withdrawn (by applicant or institution).

• Since the total may include students who did not provide gender data, the detail need not sum to the total.

• If your institution collects and reports non-binary gender data, please use the "Another Gender" category.

• Note that recent high school graduates and other students without prior postsecondary experience will still be considered "first-time students" for fall enrollment reporting purposes even if they enrolled in the summer prior to fall enrollment.

• Provide numbers of students for each of the following categories as of the institution's official fall reporting date or as of October 15, 2023.

First-Time, First-Year Student Applicants	Total
Total first-time, first-year men who applied	5867
Total first-time, first-year women who applied	3045
Total first-time, first-year another gender who applied	0

First-Time, First-Year Student Admits	Total
Total first-time, first-year men who were admitted	3155
Total first-time, first-year women who were admitted	1784
Total first-time, first-year another gender who were admitted	0

First-Time, First-Year Student Enrollees by Status	Total
Total full-time, first-time, first-year men who enrolled	334
Total part-time, first-time, first-year men who enrolled	5
Total full-time, first-time, first-year women who enrolled	194
Total part-time, first-time, first-year women who enrolled	1
Total full-time, first-time, first-year another gender who enrolled	0
Total part-time, first-time, first-year another gender who enrolled	0

#### If available, please provide residency breakdowns for total applicants, admits, and enrolled students: Fall 2023

First-Time, First-Year Student Applicants	In-State	Out-of-State	International	Unknown
Total first-time, first-year who applied	3676	2321	2726	189
Total first-time, first-year who were admitted	2233	1430	1188	88
Total first-time, first-year who enrolled	359	114	56	5

#### C2 First-time, first-year wait-listed students

Students who met admission requirements but whose final admission was contingent on space availability

Do	you have a	nolicy of	nlacing	etudonte	on a v	vaiting liet	+2
00	you nave a	policy of	placing	Sludenis	Unav	valung ils	


Yes	NO
	Х

If yes, please answer the questions below for Fall 2023 admissions:

WAITING LIST	TOTAL
Number of qualified applicants offered a place on waiting list:	
Number accepting a place on the waiting list:	
Number of wait-listed students admitted:	

Is your waiting list ranked?

If yes, do you release that information to students? Do you release that information to school counselors?



**C3-C5: Admission Requirements** 

C3 High school completion requirement

	Check the appropriate box to identify your high school completion requirement for degree-seeking entering students:
Х	High school diploma is required and GED is accepted
	High school diploma is required and GED is not accepted
	High school diploma or equivalent is not required
C4	Does your institution require or recommend a general college-preparatory program for degree- seeking students?
	Require
	Recommend
	Neither require nor recommend

**C5 Distribution of high school units required and/or recommended.** Specify the distribution of academic high school course units required and/or recommended of all or most degree-seeking students using Carnegie units (one unit equals one year of study or its equivalent). If you use a different system for calculating units, please convert.

Distribution of high school units	Required	Recommended
Total academic units	15.0	19.0
English	4.0	4.0
Mathematics	4.0	4.0
Science	3.0	3.0
	0.0	2.0
Foreign language	0.0	2.0
Social studies	2.0	2.0
History	0.0	2.0
Academic electives		0.0
Computer Science		1.0
Visual/Performing Arts		1.0
Other (specify)		

#### C6-C7: Basis for Selection

C6 Do you have an open admission policy, under which virtually all secondary school graduates or students with GED equivalency diplomas are admitted without regard to academic record, test scores, or other qualifications? If so, check which applies:

Open admission policy as described above for all students

Open admission policy as described above for most students, but--

selective admission for out-of-state students

selective admission to some programs

other (explain):

# C7 Relative importance of each of the following academic and nonacademic factors in your first-time, first-year, degree-seeking general (not including programs with specific criteria) admissions decisions.

Academic	Very Important	Important	Considered	Not Considered
Rigor of secondary school record	Х			
Class rank			Х	
Academic GPA	Х			
Standardized test scores			Х	
Application Essay			Х	
Recommendation(s)			Х	
Nonacademic	Very Important	Important	Considered	Not Considered
Interview				Х
Extracurricular activities			Х	
Talent/ability			Х	
Character/personal qualities			Х	
First generation				Х
Alumni/ae relation				Х
Geographical residence				Х
State residency				Х
Religious affiliation/commitment				Х
Volunteer work			Х	

Work experience		Х	
Level of applicant's interest			Х

Please provide additional information if the importance of any specific academic or nonacademic factors differ by academic prog

## **C8: SAT and ACT Policies**

Entrance exams

Does your institution make use of SAT or ACT scores in **admission** decisions for first-time, first-year, degree-seeking applicants?

Yes	No
х	

C8A If yes, place check marks in the appropriate boxes below to reflect your institution's policies for use in admission for Fall 2025.

Admission	Required to be considered for admission	Required for some	Recommended	Not required for admission, but considered if submitted	Not considered for admission, even if submitted
SAT or ACT				Х	
ACT Only				Х	
SAT Only				Х	

C8B Has been removed from the CDS.

C8C Has been removed from the CDS.

C8D In addition, does your institution use applicants' test scores for academic advising?

	Yes
Х	No


**C8E** Latest date by which SAT or ACT scores must be received for fall-term admission

**C8F** If necessary, use this space to clarify your test policies (e.g., if tests are recommended for some students, or if tests are not required of some students due to differences by academic program, student academic background, or if other examinations may be considered in lieu of the SAT and ACT):

Admission to all Illinois Tech programs are testoptional. Test scores are considered if submitted.

8/1/2024

C8G Please indicate which tests your institution uses for placement (e.g., state tests):



## C9-C12: First-time, first-year Profile

Provide information for ALL enrolled, degree-seeking, full-time and part-time, first-time, first-year students enrolled in Fall 2023, including students who began studies during summer, international students/nonresidents, and students admitted under special arrangements.

- C9 Percent and number of first-time, first-year students enrolled in Fall 2023 who submitted national standardized (SAT/ACT) test scores.
  - Include information for ALL enrolled, degree-seeking, first-time, first-year students who submitted test scores.
  - Do not include partial test scores (e.g., mathematics scores but not critical reading for a category of students) or combine other standardized test results (such as TOEFL) in this item.
  - Do not convert SAT scores to ACT scores and vice versa.
  - If a student submitted multiple sets of scores for a single test, report this information according to how you use the data. For example:
  - If you consider the highest scores from either submission, use the highest combination of scores (e.g., verbal from one submission, math from the other).
  - If you average the scores, use the average to report the scores.

	Percent	Number
Submitting SAT Scores	45%	239
Submitting ACT Scores	11%	57

For each assessment listed below, report the score that represents the 25th percentile (the score that 25 percent of the first-time, first-year population scored at or below) and the 75th percentile score (the score that 25 percent scored at or above).

Assessment	25th Percentile	50th Percentile	75th Percentile
SAT Composite	1190	1300	1400
Writing	570	640	690
SAT Math	610	650	720
ACT Composite	25	28	31
ACT Math	25	27	30
ACT English	24	29	34
ACT Writing	7	8	8
ACT Science	25	28	31
ACT Reading	25	30	34

#### Percent of first-time, first-year students with scores in each range:

Score Range	SAT Evidence-	SAT Math
700-800	22%	37%
600-699	45%	41%
500-599	26%	18%
400-499	5%	3%
300-399	1%	1%
200-299	0%	0%
Totals should = 100%	100%	100%

Score Range	SAT Composite
1400-1600	26%
1200-1399	47%
1000-1199	24%
800-999	3%
600-799	0%
400-599	0%
Totals should = 100%	100%

Score Range	ACT Composite	ACT English	ACT Math	ACT Reading	ACT Science
30-36	48%	50%	25%	59%	37%
24-29	38%	25%	62%	21%	45%
18-23	14%	23%	11%	20%	18%

12-17	0%	2%	2%	0%	0%
6-11	0%	0%	0%	0%	0%
Below 6	0%	0%	0%	0%	0%
Totals should = 100%	100%	100%	100%	100%	100%

C10 Percent of all degree-seeking, first-time, first-year students who had high school class rank within each of the following ranges (report information for those students from whom you collected high school rank information)

Assessment	Percent	Ī
Percent in top tenth of high school graduating class	39.0%	Ī
Percent in top quarter of high school graduating class	77.0%	I
Percent in top half of high school graduating class	97.0%	Top half +
Percent in bottom half of high school graduating class	3.0%	bottom half = 100%
Percent in bottom quarter of high school graduating class	0.0%	
Percent of total first-time, first-year (freshmen) students who submitted	26.0%	
high school class rank:	20.070	

C11 Percentage of all enrolled, degree-seeking, first-time, first-year students who had high school gradepoint averages within each of the following ranges (using 4.0 scale).

\* Report information only for those students from whom you collected high school GPA.

\* If you are able to report GPA ranges separately for students that also submitted at least one test score versus those who did not

4.20

Score Range	Percent (Students who submitted scores)	Percent (Students who did not submit scores)	Percent (All enrolled students)
Percent who had GPA of 4.0	37.6%	26.8%	64.0%
Percent who had GPA between 3.75 and 3.99	8.2%	11.6%	19.8%
Percent who had GPA between 3.50 and 3.74	4.2%	7.1%	11.3%
Percent who had GPA between 3.25 and 3.49	0.9%	1.7%	2.6%
Percent who had GPA between 3.00 and 3.24	0.2%	1.3%	1.5%
Percent who had GPA between 2.50 and 2.99	0.2%	0.2%	0.4%
Percent who had GPA between 2.0 and 2.49	0.2%	0.0%	0.2%
Percent who had GPA between 1.0 and 1.99	0.0%	0.0%	0.0%
Percent who had GPA below 1.0	0.0%	0.0%	0.0%
Totals should = 100%	51.5%	48.7%	99.8%

C12 Average high school GPA of all degree-seeking, first-time, first-year students who submitted GPA:

Percent of total first-time, first-year students who submitted high school GPA: 86.40%

## C13-C20: Admission Policies

#### C13 Application Fee

If your institution has waived its application fee for the Fall 2025 admission cycle please select no.

	Yes	No	
Does your institution have an application fee?		Х	
Amount of application fee:			
	Yes	No	_
Can it be waived for applicants with financial need?			

If you have an application fee and an on-line application option, please indicate policy for students who apply on-line:

Same fee	
Free	
Reduced	

Yes No

	Can on-line application fee be wa applicants with financial need?	ived for					
C14	Application closing date						
•••			Yes	No			
	Does your institution have an applic date?	ation closing	х				
		Date					
	Application closing date (fall)	8/1					
	Priority Date	11/15					
				Yes	No		
C15	Are first-time, first-year students the fall?	accepted for ter	rms other than	X			
C16	6 Notification to applicants of admission decision sent (fill in one only)						
	On a rolling basis beginning (date):	×					
-	By (date):		_				
-	Other:		_				
C17	7 Reply policy for admitted applicants (fill in one only)						
	Must reply by (date):						
	No set date		_				
х	Must reply by May 1st or within	3	weeks if notified t	hereafter			
	Other:		_				
	Deadline for housing deposit (MMD	1-Jun					
	Amount of housing deposit:	0	_				
		112					
	Refundable if student does not enroll?						
Х	Yes, in full						
	Yes, in part						
	No						
C18	Deferred admission						
				Yes	No		
	Does your institution allow students admission?	to postpone enro	ollment after	х			
	If yes, maximum period of postpone	ment.					
	in yes, maximum period of postpone						
C19	Early admission of high school s	tudents					
	Does your institution allow high sch	ool students to o	nroll as full-time	Yes	No		
	first-time, first-year students one ye				х		
	graduation?		0				
C20	Common Application: Question removed from CDS. (Initiated during 2006-2007 cycle)						
	C21-C22: Early Decision and Early Action Plans						

## C21 Early Decision

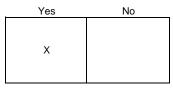
Does your institution offer an early decision plan (an admission plan that permits students to apply and be notified of an admission decision well in advance of the regular notification date and that asks students to commit to attending if accepted) for first-time, first-year applicants for fall enrollment?

If "yes," please complete the following:

First or only early decision plan closing date

First or only early decision plan notification date

Other early decision plan closing date





Other early decision plan notification date	2/1
For the Fall 2023 entering class:	
Number of early decision applications received by your institution	69
Number of applicants admitted under early decision plan	47
Please provide significant details about your early decision plan:	

## C22 Early action

Do you have a nonbinding early action plan whereby students are notified of an admission decision well in advance of the regular notification date but do not have to commit to attending your college?

Yes	No
х	

If "yes," please complete the following: Early action closing date Early action notification date

11/15 1/3

Is your early action plan a "restrictive" plan under which you limit students from applying to other early plans?

Yes	No
	х

Total			
8912			
4939			
534			