	A. Gener	al Information
A0	Respondent Information (Not for Publication)	
~	Name:	
	Title:	
	Mailing Address:	Office of Institutional Information 10 W. 35th St
	City/State/Zip/Country:	Chicago, IL 60616
	Phone:	312-567-3000
	Fax:	
	E-mail Address:	oii@iit.edu
	Are your responses to the CDS posted for reference on	X Yes
	your institution's Web site?	No
	If yes, please provide the URL of the corresponding Web	
	page:	
	We invite you to indicate if there are items on the CDS	
A0A	We invite you to indicate if there are items on the CDS for which you cannot use the requested analytic	
	convention, cannot provide data for the cohort requested,	
	whose methodology is unclear, or about which you have	
	questions or comments in general. This information will not be published but will help the publishers further refine	
	CDS items	
A1	Address Information	
	Name of College/University:	Illinois Institute of Technology
	Mailing Address: City/State/Zip/Country:	10 W. 35th St Chicago, IL 60616
	Street Address (if different):	Chicago, il 60616
	City/State/Zip/Country:	
	Main Phone Number:	312-567-3000
	WWW Home Page Address: Admissions Phone Number:	https://www.iit.edu/ 312-567-3025
	Admissions Toll-Free Phone Number:	800-448-2329
	Admissions Office Mailing Address:	10 W. 33rd St
	City/State/Zip/Country: Admissions E-mail Address:	Chicago, IL 60616 admission@iit.edu
	If there is a separate URL for your school's online	admission@iit.edu
	application, please specify:	
	If you have a mailing address other than the above to	
	which applications should be sent, please provide:	
A2	Source of institutional control (Check only one):	
~		
	Public	
X	Private (nonprofit) Proprietary	
	I tophetaly	
A3	Classify your undergraduate institution:	
V		
X	Coeducational college Men's college	
	Women's college	
	A d-mite	
A4	Academic year calendar:	
Х	Semester	If your academic year has changed because of the COVID-
	Quarter	19 pandemic, please indicate as other below.
<u> </u>	Trimester 4-1-4	
	Continuous	
	Differs by program (describe):	
	Other (describe):	
L		

A5	Degrees offered by your institution:
	Certificate
	Diploma
	Associate
	Transfer Associate
	Terminal Associate
Х	Bachelor's
Х	Postbachelor's certificate
Х	Master's
Х	Post-master's certificate
Х	Doctoral degree research/scholarship
Х	Doctoral degree – professional practice
	Doctoral degree other
A6	Diversity, Equity, and Inclusion
	If you have a diversity, equity, and inclusion office or
	department, please provide the URL of the corresponding
	Web page:

**B1** 

### **B. ENROLLMENT AND PERSISTENCE**

#### Institutional Enrollment - Men and Women

Provide numbers of students for each of the following categories as of the institution's official fall reporting date or as of October 15, 2023.

- · Note: Report students formerly designated as "first professional" in the graduate cells.
- · For information on reporting study abroad students please see: This Document at NCES.GOV
- · If your institution collects and reports non-binary gender data, please use the "Another Gender" category.
- In cases where gender information is not provided, please distribute across the two-binary categories.

Undergraduate Students: Full-Time	Men	Women	Another Gender
Degree-seeking, first-time freshmen	334	194	0
Other first-year, degree-seeking	97	35	0
All other degree-seeking	1,314	670	0
Total degree-seeking	1,745	899	0
	12	6	0
Total undergraduate Full-Time Students	1,757	905	0

Undergraduate Students: Part-Time	Men	Women	Another Gender
Degree-seeking, first-time freshmen	5	1	0
Other first-year, degree-seeking	14	3	0
All other degree-seeking	122	42	0
Total degree-seeking	141	46	0
An other undergraduates enrolled in credit	312	155	0
Total undergraduate Part-Time Students	453	201	0

Undergraduate Students: All	Men	Women	Another Gender
Total undergraduate Students	2,210	1,106	0

Graduate Students: Full-Time			
Degree-seeking, first-time	1186	747	0
All other degree-seeking	1133	836	0
	7	0	0
Total graduate Full-Time Students	2326	1583	0

Graduate Students:Part-Time			
Degree-seeking, first-time	135	124	0
All other degree-seeking	550	271	0
An other graduates enroned in credit	178	80	0
Total graduate Part-Time Students	863	475	0

Graduate Students: All	Men	Women	Another Gender
Total Graduate Students	3189	2,058	0

All Students: Total	Men	Women	Another Gender
Total all students	5,399	3,164	0
Total all undergraduates	3,316		
Total all graduate	5,247		
GRAND TOTAL ALL STUDENTS	8,563		

GRAND TOTAL ALL STUDENTS

#### Enrollment by Racial/Ethnic Category.

Provide numbers of undergraduate students for each of the following categories as of the institution's official fall reporting date or as of October <u>15, 2023</u>.

· Include international students only in the category "Nonresidents."

• Complete the "Total Undergraduates" column only if you cannot provide data for the first two columns.

Report as your institution reports to IPEDS: persons who are Hispanic should be reported only on the

Hispanic line, not under any race, and persons who are non-Hispanic multi-racial should be reported only under "Two or more races."

• New guidance from IPEDS for reporting aggregate data:

Racial/ethnic designations are requested only for United States citizens, residents, and other eligible non-citizens. Eligible non-citizens include all students who completed high school or a GED equivalency within the United States (including DACA and undocumented students) and who were not on an F-1 non-immigrant student visa at the time of high school graduation.

> More information about other eligible (for financial aid purposes) non-citizens is available at https://studentaid.gov/understandaid/eligibility/requirements/non-us-citizens.

**B2** 

Nonresident - A person who is not a citizen or national of the United States and who is in this country on a student visa or temporary basis and does not have the right to remain indefinitely. Do not include DACA, undocumented, or other eligible noncitizens in this category.

NOTE - Nonresidents are to be reported separately, in the boxes provided, rather than included in any of the seven racial/ethnic categories or in race/ethnicity unknown.

	Degree-Seeking First-Time First Year	Degree-Seeking Undergraduates (include first-time first- year)	Total Undergraduates (both degree & non-degree- seeking)
Nonresidents	56	414	589
Hispanic/Latino	198	705	746
Black or African American, non-Hispanic	23	133	185
White, non-Hispanic	150	958	1,013
American Indian or Alaska Native, non-Hispanic	1	2	2
Asian, non-Hispanic	77	464	482
Native Hawaiian or other Pacific Islander, non-Hispanic	0	1	1
Two or more races, non-Hispanic	22	111	116
Race and/or ethnicity unknown	7	43	182
TOTAL	534	2,831	3,316

#### Persistence

### B3 Number of degrees awarded by your institution from July 1, 2022, to June 30, 2023.

Certificate/diploma	4
Associate degrees	
Bachelor's degrees	630
Postbachelor's certificates	
Master's degrees	1218
Post-Master's certificates	
Doctoral degrees – research/scholarship	80
Doctoral degrees – professional practice Doctoral degrees – other	213

#### **B4-B21: Graduation Rates**

The items in this section correspond to data elements collected by the IPEDS Web-based Data Collection System's Graduation Rate Survey (GRS).

For complete instructions and definitions of data elements, see the IPEDS GRS Forms and Instructions for the 2023-2024 Survey. <a href="https://nces.ed.gov/ipeds/use-the-data/survey-components/9/graduation-rates">https://nces.ed.gov/ipeds/use-the-data/survey-components/9/graduation-rates</a>

## In the following section for bachelor's or equivalent programs, please disaggregate the Fall 2016 and Fall 2017 cohorts (formerly CDS B4-B11) into four groups:

- Students who received a Federal Pell Grant\*
- Recipients of a subsidized Stafford Loan who did not receive a Pell Grant
- Students who did not receive either a Pell Grant or a subsidized Stafford Loan
  - Total (all students, regardless of Pell Grant or subsidized loan status)

\*Students who received both a Federal Pell Grant and a subsidized Stafford Loan should be reported in the "Recipients of a Federal Pell Grant" column.

For each graduation rate grid below, the numbers in the first three columns for Questions A-G should sum to the cohort total in the fourth column (formerly CDS B4-B11).

#### For Bachelor's or Equivalent Programs

Please provide data for the Fall 2017 cohort if available. If Fall 2017 cohort data are not available, provide data for the Fall 2016 cohort.

#### Fall 2017 Cohort

	Recipients of a Federal Pell Grant	Recipients of a Subsidized Stafford Loan who did not receive a Pell Grant	Students who did not receive either a Pell Grant or a subsidized Stafford Loan	Total (sum of 3 columns to the left)
--	--	--	--	--

A	Initial 2017 cohort of first-time, full-time, bachelor's (or equivalent) degree-seeking undergraduate students	142	100	229	471
В	Of the initial 2017 cohort, how many did not persist and did not graduate for the following reasons: • Deceased • Permanently Disabled • Armed Forces • Foreign Aid Service of the Federal Government • Official church missions • Report Total Allowable Exclusions	0	0	3	3
С	Final 2017 cohort, after adjusting for allowable exclusions	142	100	226	468
D	Of the initial 2017 cohort, how many completed the program in four years or less (by Aug. 31, 2021)	48	39	79	166
E	Of the initial 2017 cohort, how many completed the program in more than four years but in five years or less (after Aug. 31, 2021 and by Aug. 31, 2022)	43	29	75	147
F	Of the initial 2017 cohort, how many completed the program in more than five years but in six years or less (after Aug. 31, 2022 and by Aug. 31, 2023)	3	6	17	26
G	Total graduating within six years (sum of lines D, E, and F)	94	74	171	339
н	Six-year graduation rate for 2017 cohort (G divided by C)	66%	74%	76%	72%

### Fall 2016 Cohort

		Recipients of a Federal Pell Grant	Recipients of a Subsidized Stafford Loan who did not receive a Pell Grant	Students who did not receive either a Pell Grant or a subsidized Stafford Loan	Total (sum of 3 columns to the left)
A	Initial 2016 cohort of first-time, full-time, bachelor's (or equivalent) degree-seeking undergraduate students	142	108	253	503
В	Of the initial 2016 cohort, how many did not persist and did not graduate for the following reasons: • Deceased • Permanently Disabled • Armed Forces • Foreign Aid Service of the Federal Government • Official church missions • Report Total Allowable Exclusions	1	0	2	3
с	Final 2016 cohort, after adjusting for allowable exclusions	141	108	251	500
D	Of the initial 2016 cohort, how many completed the program in four years or less (by Aug. 31, 2020)	50	42	96	188
E	Of the initial 2016 cohort, how many completed the program in more than four years but in five years or less (after Aug. 31, 2020 and by Aug. 31, 2021)	47	37	88	172

F	Of the initial 2016 cohort, how many completed the program in more than five years but in six years or less (after Aug. 31, 2021 and by Aug. 31, 2022)	8	1	6	16
G	Total graduating within six years (sum of lines D, E, and F)	105	80	190	376
н	Six-year graduation rate for 2016 cohort (G divided by C)	74%	74%	76%	75%

#### For Two-Year Institutions

Please provide data for the 2020 cohort if available. If 2020 cohort data are not available, provide data for the 2019 cohort.

		2020 Cohort	2019 Cohort
B12	Initial cohort, total of first-time, full-time degree/certificate-seeking students:		
B13	Of the initial cohort, how many did not persist and did not graduate for the following reasons: • Death • Permanently Disability • Service in the armed forces, • Foreign aid service of the federal government • Official church missions • Report total allowable exclusions		
B14	Final cohort, after adjusting for allowable exclusions:	0	0
B15	Completers of programs of less than two years duration (total):		
B16	Completers of programs of less than two years within 150 percent of normal time:		
B17	Completers of programs of at least two but less than four years (total):		
B18	Completers of programs of at least two but less than four-years within 150 percent of normal time:		
B19	Total transfers-out (within three years) to other institutions:		
B20	Total transfers to two-year institutions:		
B21	Total transfers to four-year institutions:		

### B22. Retention Rates

Report for the cohort of all full-time, first-time bachelor's (or equivalent) degree-seeking undergraduate students who entered in Fall 2022 (or the preceding summer term).

• The initial cohort may be adjusted for students who departed for the following reasons:

\* Death

- \* Permanent Disability
- \* Service in the armed forces
- \* Foreign aid service of the federal government
- \* Official church missions
- \* No other adjustments to the initial cohort should be made.

B22	For the cohort of all full-time bachelor's (or equivalent) degree-seeking undergraduate students who entered your institution as first-year students in Fall 2022 (or the preceding summer term), what percentage was enrolled at your institution as of the date your institution calculates its official enrollment in Fall 2023.	87%
	Total students retained = students from the Fall 2022 cohort who are still enrolled as of Fall 2023 + students from Fall 2022 cohort who completed their bachelor's program as of Fall 2023	
	(Students from the Fall 2022 cohort still enrolled as of Fall 2023 + Students from Fall 2022 cohort who completed their bachelor's program as of Fall 2023)/(Adjusted Fall 2022 cohort) *100	
	Note: The number of first-time students seeking a bachelor's degree (or equivalent) who attain a bachelor's degree (or equivalent) by their second fall term is expected to be zero or very small. In exceptional cases when a first-time student does satisfy all degree requirements including full credit completion (e.g., typically 120 credit hours) and is awarded a bachelor's degree (or equivalent) by their second fall term, they are to be considered "retained" for EF reporting purposes.	

### C. FIRST-TIME, FIRST-YEAR ADMISSION

### C1-C2: Applications

- C1 First-time, first-year students: Provide the number of degree-seeking, first-time, first-year students who applied, were admitted, and enrolled (full- or part-time) in Fall 2023.
  - · Include early decision, early action, and students who began studies during summer in this cohort.
  - Applicants should include only those students who fulfilled the requirements for consideration for admission (i.e., who completed actionable applications) and who have been notified of one of the following actions: admission, non-admission, placement on waiting list, or application withdrawn (by applicant or institution).
  - Since the total may include students who did not provide gender data, the detail need not sum to the total.
  - If your institution collects and reports non-binary gender data, please use the "Another Gender" category.

• Note that recent high school graduates and other students without prior postsecondary experience will still be considered "first-time students" for fall enrollment reporting purposes even if they enrolled in the summer prior to fall enrollment.

• Provide numbers of students for each of the following categories as of the institution's official fall reporting date or as of October 15, 2023.

First-Time, First-Year Student Applicants	Total
Total first-time, first-year men who applied	5867
Total first-time, first-year women who applied	3045
Total first-time, first-year another gender who applied	0

First-Time, First-Year Student Admits	Total
Total first-time, first-year men who were admitted	3155
Total first-time, first-year women who were admitted	1784
Total first-time, first-year another gender who were admitted	0

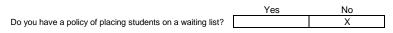
First-Time, First-Year Student Enrollees by Status	Total
Total full-time, first-time, first-year men who enrolled	334
Total part-time, first-time, first-year men who enrolled	5
Total full-time, first-time, first-year women who enrolled	194
Total part-time, first-time, first-year women who enrolled	1
Total full-time, first-time, first-year another gender who enrolled	0
Total part-time, first-time, first-year another gender who enrolled	0

#### If available, please provide residency breakdowns for total applicants, admits, and enrolled students: Fall 2023

First-Time, First-Year Student Applicants	In-State	Out-of-State	International	Unknown	Total
Total first-time, first-year who applied	3676	2321	2726	189	8912
Total first-time, first-year who were admitted	2233	1430	1188	88	4939
Total first-time, first-year who enrolled	359	114	56	5	534

#### C2 First-time, first-year wait-listed students

Students who met admission requirements but whose final admission was contingent on space availability



If yes, please answer the questions below for Fall 2023 admissions:

WAITING LIST		TOTAL
Number of qualified applicants offered a place	e on waiting list:	
Number accepting a place on the waiting list:		
Number of wait-listed students admitted:		
Is your waiting list ranked?	Yes	No

If yes, do you release that information to students? Do you release that information to school counselors?

Yes	No	

#### **C3-C5: Admission Requirements**

#### C3 High school completion requirement

Check the appropriate box to identify your high school completion requirement for degree-seeking entering students:

X High school diploma is required and GED is accepted

High school diploma is required and GED is not accepted
High school diploma or equivalent is not required

C4 Does your institution require or recommend a general college-preparatory program for degree-seeking students?

	Require
Γ	Recommend
ſ	Neither require nor recommend

**C5 Distribution of high school units required and/or recommended.** Specify the distribution of academic high school course units required and/or recommended of all or most degree-seeking students using Carnegie units (one unit equals one year of study or its equivalent). If you use a different system for calculating units, please convert.

Distribution of high school units	Required	Recommended
Total academic units	15.0	19.0
English	4.0	4.0
Mathematics	4.0	4.0
Science	3.0	3.0
	0.0	2.0
Foreign language	0.0	2.0
Social studies	2.0	2.0
History	0.0	2.0
Academic electives		0.0
Computer Science		1.0
Visual/Performing Arts		1.0
Other (specify)		

### C6-C7: Basis for Selection

C6 Do you have an open admission policy, under which virtually all secondary school graduates or students with GED equivalency diplomas are admitted without regard to academic record, test scores, or other qualifications? If so, check which applies:

Open admission policy as described above for all students

Open admission policy as described above for most students, but-selective admission for out-of-state students selective admission to some programs other (explain):

#### C7 Relative importance of each of the following academic and nonacademic factors in your first-time, firstyear, degree-seeking general (not including programs with specific criteria) admissions decisions.

Academic	Very Important	Important	Considered	Not Considered
Rigor of secondary school record	X			
Class rank			Х	
Academic GPA	Х			
Standardized test scores			Х	
Application Essay			Х	
Recommendation(s)			Х	
Nonacademic	Very Important	Important	Considered	Not Considered
Interview				Х
Extracurricular activities			Х	
Talent/ability			Х	
Character/personal qualities			Х	
First generation				Х
Alumni/ae relation				Х
Geographical residence				Х
State residency				Х
Religious affiliation/commitment				Х
Volunteer work			Х	
Work experience			Х	
Level of applicant's interest				Х

Please provide additional information if the importance of any specific academic or nonacademic factors differ by academic program.

C8: SAT and ACT Policies Entrance exams

Yes	No

Does your institution make use of SAT or ACT scores in **admission** decisions for first-time, first-year, degree-seeking applicants?

x	
Х	

C8A If yes, place check marks in the appropriate boxes below to reflect your institution's policies for use in admission for Fall 2025.

Admission	Required to be considered for admission	Required for some	Recommended	Not required for admission, but considered if submitted	Not considered for admission, even if submitted
SAT or ACT				Х	
ACT Only				Х	
SAT Only				Х	

C8B Has been removed from the CDS.

**C8C** Has been removed from the CDS.

C8D In addition, does your institution use applicants' test scores for academic advising?



C8E Latest date by which SAT or ACT scores must be received for fall-term admission

8/1/2024

**C8F** If necessary, use this space to clarify your test policies (e.g., if tests are recommended for some students, or if tests are not required of some students due to differences by academic program, student academic background, or if other examinations may be considered in lieu of the SAT and ACT):

C8G Please indicate which tests your institution uses for placement (e.g., state tests):

Х	SAT
Х	ACT
Х	AP
	CLEP
Х	Institutional Exam
	State Exam (specify):

C9-C12: First-time, first-year Profile

Provide information for ALL enrolled, degree-seeking, full-time and part-time, first-time, first-year students enrolled in Fall 2023, including students who began studies during summer, international students/nonresidents, and students admitted under special arrangements.

- C9 Percent and number of first-time, first-year students enrolled in Fall 2023 who submitted national standardized (SAT/ACT) test scores.
  - Include information for ALL enrolled, degree-seeking, first-time, first-year students who submitted test scores.

- Do not include partial test scores (e.g., mathematics scores but not critical reading for a category of students) or combine other standardized test results (such as TOEFL) in this item.
- Do not convert SAT scores to ACT scores and vice versa.
- If a student submitted multiple sets of scores for a single test, report this information according to how you use the data. For example:
- If you consider the highest scores from either submission, use the highest combination of scores (e.g., verbal from one submission, math from the other).
- If you average the scores, use the average to report the scores.

	Percent	Number
Submitting SAT Scores	45%	239
Submitting ACT Scores	11%	57

For each assessment listed below, report the score that represents the 25th percentile (the score that 25 percent of the first-time, first-year population scored at or below) and the 75th percentile score (the score that 25 percent scored at or above).

Assessment	25th Percentile	50th Percentile	75th Percentile
SAT Composite	1190	1300	1400
Writing	570	640	690
SAT Math	610	650	720
ACT Composite	25	28	31
ACT Math	25	27	30
ACT English	24	29	34
ACT Writing	7	8	8
ACT Science	25	28	31
ACT Reading	25	30	34

Percent of first-time, first-year students with scores in each range:

Score Range	SAT Evidence-	SAT Math
700-800	22%	37%
600-699	45%	41%
500-599	26%	18%
400-499	5%	3%
300-399	1%	1%
200-299	0%	0%
Totals should = 100%	100%	100%

Score Range	SAT Composite
1400-1600	26%
1200-1399	47%
1000-1199	24%
800-999	3%
600-799	0%
400-599	0%
Totals should = 100%	100%

Score Range	ACT Composite	ACT English	ACT Math	ACT Reading	ACT Science
30-36	48%	50%	25%	59%	37%
24-29	38%	25%	62%	21%	45%
18-23	14%	23%	11%	20%	18%
12-17	0%	2%	2%	0%	0%
6-11	0%	0%	0%	0%	0%
Below 6	0%	0%	0%	0%	0%
Totals should = 100%	100%	100%	100%	100%	100%

C10 Percent of all degree-seeking, first-time, first-year students who had high school class rank within each of the following ranges (report information for those students from whom you collected high school rank information)

Assessment	Percent	
Percent in top tenth of high school graduating class	39.0%	
Percent in top quarter of high school graduating class	77.0%	
Percent in top half of high school graduating class	97.0%	Top half +
Percent in bottom half of high school graduating class	3.0%	bottom half = 100%
Percent in bottom quarter of high school graduating class	0.0%	
Percent of total first-time, first-year (freshmen) students who submitted high school class rank:	26.0%	]

C11 Percentage of all enrolled, degree-seeking, first-time, first-year students who had high school gradepoint averages within each of the following ranges (using 4.0 scale).

- \* Report information only for those students from whom you collected high school GPA.
- \* If you are able to report GPA ranges separately for students that also submitted at least one test score versus those who did not submit a test score, please do so in the respective columns. If you are unable to report these data, please report the ranges for all students.

Score Range	Percent (Students who submitted scores)	Percent (Students who did not submit scores)	Percent (All enrolled students)
Percent who had GPA of 4.0	37.6%	26.8%	64.0%
Percent who had GPA between 3.75 and 3.99	8.2%	11.6%	19.8%
Percent who had GPA between 3.50 and 3.74	4.2%	7.1%	11.3%
Percent who had GPA between 3.25 and 3.49	0.9%	1.7%	2.6%
Percent who had GPA between 3.00 and 3.24	0.2%	1.3%	1.5%
Percent who had GPA between 2.50 and 2.99	0.2%	0.2%	0.4%
Percent who had GPA between 2.0 and 2.49	0.2%	0.0%	0.2%
Percent who had GPA between 1.0 and 1.99	0.0%	0.0%	0.0%
Percent who had GPA below 1.0	0.0%	0.0%	0.0%
Totals should = 100%	51.5%	48.7%	99.8%

C12 Average high school GPA of all degree-seeking, first-time, first-year students who submitted GPA:	4.20
Percent of total first-time, first-year students who submitted high school	86.40%

Э, t-y GPA:

#### C13-C20: Admission Policies

#### C13 Application Fee

If your institution has waived its application fee for the Fall 2025 admission cycle please select no.

Does your institution have an application fee?	Yes	No X
Amount of application fee:		
	Yes	No
Can it be waived for applicants with financial need?		

If you have an application fee and an on-line application option, please indicate policy for students who apply on-line:

	Same fee			
	Free			
	Reduced			
	Can on-line application fee be waived for applicants with financial need?	Yes	No	]
C14	Application closing date			
••••	<b>1</b>	Yes	No	
	Does your institution have an application closing date?	Х		]
	Date			
	Application closing date (fall) 8/1			
	Priority Date 11/15			
		_	Yes	No
C15	Are first-time, first-year students accepted for ter fall?	rms other than the	Х	
C16	Notification to applicants of admission decision	sent (fill in one only)		

On a rolling basis beginning (date):	Х
By (date):	
Other:	

### C17 Reply policy for admitted applicants (fill in one only)

	_	
	Must reply by (date):	
	No set date	
Х	Must reply by May 1st or within 3 weeks if notified t	hereafter
	Other:	
	Deadline for housing deposit (MMDI 1-Jun	
	Amount of housing deposit: 0	
	Refundable if student does not enroll?	
V		
Х	Yes, in full	
	Yes, in part	
	No	
C10	Deferred admission	
010		Yes
	Does your institution allow students to postpone enrollment after	163
	admission?	Х
	If yes, maximum period of postponement:	
		-
C19	Early admission of high school students	
		Yes
	Does your institution allow high school students to enroll as full-time, first	
	time, first-year students one year or more before high school	
	graduation?	

### C20 Common Application: Question removed from CDS. (Initiated during 2006-2007 cycle)

### C21-C22: Early Decision and Early Action Plans

### C21 Early Decision

	Yes	No
Does your institution offer an early decision plan (an admission plan that permits students to apply and be notified of an admission decision well in advance of the regular notification date and that asks students to commit to attending if accepted) for first-time, first-year applicants for fall enrollment?	х	
If "yes," please complete the following:		
First or only early decision plan closing date	11/1	
First or only early decision plan notification date	12/1	
Other early decision plan closing date	1/1	
Other early decision plan notification date	2/1	
For the Fall 2023 entering class:		
Number of early decision applications received by your institution	69	
Number of applicants admitted under early decision plan	47	
Please provide significant details about your early decision plan:		

### C22 Early action

	Yes	No
Do you have a nonbinding early action plan whereby students are notified of an admission decision well in advance of the regular notification date but do not have to commit to attending your college?	х	
If "yes," please complete the following:         Early action closing date       11/15         Early action notification date       1/3		
	Yes	No
Is your early action plan a "restrictive" plan under which you limit students from applying to other early plans?		х

No

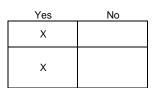
No Х

### **D. TRANSFER ADMISSION**

### **D1-D2: Fall Applicants**

D1 Does your institution enroll transfer students? (If no, please skip to Section E) If yes, may transfer students earn advanced standing credit by transferring credits earned from course work

completed at other colleges/universities?



D2 Provide the number of students who applied, were admitted, and enrolled as degree-seeking transfer students in <u>Fall 2023.</u>

If your institution collects and reports non-binary gender data, please use the "Another Gender" category.


Transfer Admission	Applicants	Admitted	Enrolled
Men	522	221	97
Women	241	84	34
Another Gender	0	0	0
Total	763	305	131

#### D3-D11: Application for Admission

D3 Indicate terms for which transfers may enroll:

Х	Fall
	Winter
Х	Spring
Х	Summer

D4 Must a transfer applicant have a minimum number of credits completed or else must apply as an entering freshman?



If yes, what is the minimum number of credits and the unit of measure?

D5 Indicate all items required of transfer students to apply for admission:

Requirements	Required of All	Recommended of All	Recommended of Some	Required of Some	Not Required
High school transcript				Х	
College transcript(s)	Х				
Essay or personal	Х				
Interview		Х			
Standardized test scores			Х		
Statement of good standing from prior					х

- **D6** If a minimum high school grade point average is required of transfer applicants, specify (on a 4.0 scale):
- **D7** If a minimum college grade point average is required of transfer applicants, specify (on a 4.0 scale):
- D8 List any other application requirements specific to transfer applicants:

**D9** List application priority, closing, notification, and candidate reply dates for transfer students. If applications are reviewed on a continuous or rolling basis, place a check mark in the "Rolling admission" column.

D9	Term	Priority Date	Closing Date	Notification Date	Reply Date	Admission
D9	Fall					Х
D9	Winter					
D9	Spring					Х
D9	Summer					Х

Yes No

**D10** Does an open admission policy, if reported, apply to transfer students?

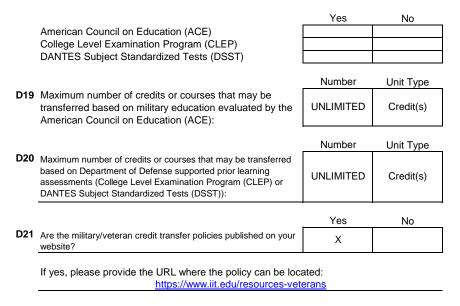


D11 Describe additional requirements for transfer admission, if applicable:

D12	D12-D17: Transfer Credit Policies Report the lowest grade earned for any course that may be transferred for credit: C		
		Number	Unit Type
D13	Maximum number of credits or courses that may be transferred from a two-year institution:	68	Credit(s)
		Number	Unit Type
D14	Maximum number of credits or courses that may be transferred from a four-year institution:	UNLIMITED	Credit(s)
D15	Minimum number of credits that transfers must complete at your institution to earn an associate degree:	N/A	
D16	Minimum number of credits that transfers must complete at your institution to earn a bachelor's degree:	45.00	
D17	Describe other transfer credit policies:		

### D18-D22: Military Service Transfer Credit Policies

D18 Does your institution accept the following military/veteran transfer credits:



D22 Describe other military/veteran transfer credit policies unique to your institution:

### E. ACADEMIC OFFERINGS AND POLICIES

E1 Special study options: Identify those programs available at your institution. Refer to the glossary for definitions.

<u> </u>	Accelerated program
Х	Comprehensive transition and postsecondary program for students with intellectual disabilities
Х	Cross-registration
Х	Distance learning
Х	Double major
Х	Dual enrollment
Х	English as a Second Language (ESL)
Х	Exchange student program (domestic)
	External degree program
	Honors Program
Х	Independent study
Х	Internships
Х	Liberal arts/career combination
	Student-designed major
Х	Study abroad
Х	Teacher certification program
	Undergraduate Research
	Weekend college
	Other (specify):

### E2 Has been removed from the CDS.

E3	Areas in which all or most students are required to complete some course
	work prior to graduation:
	Arts/fine arts
Х	Computer literacy
	English (including composition)
	Foreign languages
	History
	Physical Education
Х	Humanities
	Intensive writing
Х	Mathematics
	Philosophy
Х	Sciences (biological or physical)
Х	Social science
Х	Other (describe):

### F. STUDENT LIFE

# F1 Percentages of first-time, first-year (freshman) degree-seeking students and degree-seeking undergraduates enrolled in Fall 2023 who fit the following categories:

	First-time, first- year students	Undergraduates
Percent who are from out of state (exclude international/nonresidents from the numerator and denominator)	24%	27%
Percent of men who join fraternities	4%	9%
Percent of women who join sororities	8%	10%
Percent who live in college-owned, - operated, or -affiliated housing	64%	41%
Percent who live off campus or commute	36%	59%
Percent of students age 25 and older	0%	8%
Average age of full-time students	18	21
Average age of all students (full- and part-	18	21

### F2 Activities offered. Identify those

X       Choral groups         X       Concert band         X       Dance         X       Drama/theater         X       International Student Organization         Jazz band       Jazz band         X       Literary magazine         Marching band       Model UN         X       Music ensembles         X       Musical theater         Opera       Pep band         X       Radio station         X       Student government         X       Student newspaper         X       Student-run film society         Symphony orchestra       X         X       Television station	Х	Campus Ministries
X       Dance         X       Drama/theater         X       International Student Organization         Jazz band       Jazz band         X       Literary magazine         Marching band       Model UN         X       Music ensembles         X       Musical theater         Opera       Pep band         X       Student government         X       Student newspaper         X       Student-run film society         Symphony orchestra       X         X       Television station	Х	Choral groups
X       Drama/theater         X       International Student Organization         Jazz band       Jazz band         X       Literary magazine         Marching band       Model UN         X       Music ensembles         X       Music ensembles         X       Musical theater         Opera       Pep band         X       Student government         X       Student newspaper         X       Student-run film society         Symphony orchestra       X         X       Television station	Х	Concert band
X       International Student Organization         Jazz band       Jazz band         X       Literary magazine         Marching band       Model UN         X       Music ensembles         X       Music ensembles         X       Musical theater         Opera       Pep band         X       Student government         X       Student newspaper         X       Student-run film society         Symphony orchestra       X         X       Television station	Х	Dance
Jazz band X Literary magazine Marching band Model UN X Music ensembles X Musical theater Opera Pep band X Radio station X Student government X Student newspaper X Student-run film society Symphony orchestra X Television station	Х	Drama/theater
XLiterary magazineMarching bandModel UNXXMusic ensemblesXMusical theaterOperaPep bandXX Radio stationXX Student governmentXX Student newspaperXX Student-run film societySymphony orchestraXXTelevision station	Х	International Student Organization
Marching band Model UN X Music ensembles X Musical theater Opera Pep band X Radio station X Student government X Student newspaper X Student-run film society Symphony orchestra X Television station		Jazz band
Model UN         X       Music ensembles         X       Musical theater         Opera         Pep band         X       Radio station         X       Student government         X       Student newspaper         X       Student-run film society         Symphony orchestra       X         X       Television station	Х	Literary magazine
XMusic ensemblesXMusical theaterOperaPep bandXRadio stationXStudent governmentXStudent newspaperXStudent-run film societySymphony orchestraXXTelevision station		Marching band
X       Musical theater         Opera       Pep band         X       Radio station         X       Student government         X       Student newspaper         X       Student-run film society         Symphony orchestra       X         X       Television station		Model UN
Opera         Pep band         X Radio station         X Student government         X Student newspaper         X Student-run film society         Symphony orchestra         X Television station	Х	Music ensembles
Pep band         X Radio station         X Student government         X Student newspaper         X Student-run film society         Symphony orchestra         X Television station	Х	Musical theater
XRadio stationXStudent governmentXStudent newspaperXStudent-run film societySymphony orchestraXTelevision station		Opera
X       Student government         X       Student newspaper         X       Student-run film society         Symphony orchestra       X         X       Television station		Pep band
XStudent newspaperXStudent-run film societySymphony orchestraXTelevision station	Х	Radio station
<ul> <li>X Student-run film society</li> <li>Symphony orchestra</li> <li>X Television station</li> </ul>		Student government
Symphony orchestra X Television station		Student newspaper
X Television station	Х	Student-run film society
		Symphony orchestra
Vearbook	Х	Television station
I CAIDUUN		Yearbook

F3 ROTC (program offered in cooperation with Reserve Officers' Training Corps)

Programs	Marine Option (for Naval ROTC)	On Campus	At Cooperating Institution	Name of Cooperating Institution
Army ROTC is offered:		Х		
Naval ROTC is offered:				
Air Force ROTC is offered:		Х		

F4 Housing: Check all types of college-owned, -operated, or -affiliated housing available for undergraduates at your institution.

Х	Coed dorms
	Men's dorms
	Women's dorms
Х	Apartments for married students
Х	Apartments for single students
	Special housing for disabled students
	Special housing for international students
Х	Fraternity/sorority housing
	Cooperative housing
	Theme housing
	Wellness housing
	Living Learning Communities
х	Other housing options (specify):

Common Data Set 2023-2024

### **G. ANNUAL EXPENSES**

G0 Please provide the URL of your institution's net price calculator:

#### Provide 2023-2024 academic year costs of attendance for the following categories that are applicable to your institution.

X Check here if your institution's 2024-2025 academic year costs of attendance are not available at this time and provide an approximate date (i.e., month/day) when your institution's final 2024-2025 academic year costs of attendance will be available:

#### G1 Undergraduate full-time tuition, required fees, food and housing

List the typical tuition, required fees, and food and housing for a full-time undergraduate student for the FULL 2024-2025 academic year. (30 semester hours or 45 quarter hours for institutions that derive annual tuition by multiplying credit hour cost by number of credits).

- A full academic year refers to the period of time generally extending from September to June; usually equated to two semesters, two trimesters, three quarters, or the period covered by a four-one-four plan.
- Food and housing is defined as double occupancy and 19 meals per week or the maximum meal plan.
- Required fees include only charges that all full-time students must pay that are not included in tuition (e.g., registration, health, or activity fees.)
- Do not include optional fees (e.g., parking, laboratory use).

PRIVATE INSTITUTIONS	First-Year	Undergraduates
Tuition:		
PUBLIC INSTITUTIONS	First-Year	Undergraduates
Tuition: In-district		
Tuition: In-state (out-of-district):		
Tuition: Out-of-state:		
Tuition: Non-resident		
FOR ALL INSTITUTIONS	First-Year	Undergraduates
Required Fees:		
Food and housing (on-campus):		
Housing Only (on-campus):		
Food Only (on-campus meal plan):		

Comprehensive tuition and food and housing fee (if your college cannot provide separate tuition and food and housing fees):

Other.

- Minimum G2 Number of credits per term a student can take for the stated full-time tuition.
- G3 Do tuition and fees vary by year of study (e.g., so junior, senior)?

G3	Do tuition and fees vary by year of study (e.g., sophomore, junior, senior)?	
G4	Do tuition and fees vary by undergraduate instructional program?	

Yes

Maximum

No

If yes, what percentage of full-time undergraduates pay more than the tuition and fees reported in G1?

G5 Provide the estimated expenses for a typical full-time undergraduate student:

	Residents	Commuters	Commuters
Books and supplies:			
Housing only:	Not Applicable	Not Applicable	
Food only:	Not Applicable		
Food and housing total*	Not Applicable	Not Applicable	
Transportation:			
Other expenses:			

\* If your college cannot provide separate food and housing figures for commuters not living at home

**G6** Undergraduate per-credit-hour charges (tuition only):

PRIVATE INSTITUTIONS:		
PUBLIC INSTITUTIONS:		
In-district:		
In-state (out-of-district):		
Out-of-state:		
NONRESIDENTS:		

### **H. FINANCIAL AID**

Please refer to the following financial aid definitions when completing Section H.

Awarded aid: The dollar amounts offered to financial aid applicants.

Financial aid applicant: Any applicant who submits any one of the institutionally required financial aid applications/forms, such as the FAFSA.

**Indebtedness:** Aggregate dollar amount borrowed through any loan program (federal, state, subsidized, unsubsidized, private, etc.; excluding parent loans) while the student was enrolled at an institution. Student loans co-signed by a parent are assumed to be the responsibility of the student and should be included.

Institutional scholarships and grants: Endowed scholarships, annual gifts and tuition funded grants for which the institution determines the recipient.

Financial need: As determined by your institution using the federal methodology and/or your institution's own standards.

**Need-based aid:** College-funded or college-administered award from institutional, state, federal, or other sources for which a student must have financial need to qualify. This includes both institutional and non-institutional student aid (grants, jobs, and loans).

**Need-based scholarship or grant aid:** Scholarships and grants from institutional, state, federal, or other sources for which a student must have financial need to qualify.

**Need-based self-help aid:** Loans and jobs from institutional, state, federal, or other sources for which a student must demonstrate financial need to qualify.

**Non-need-based scholarship or grant aid:** Scholarships and grants, gifts, or merit-based aid from institutional, state, federal, or other sources (including unrestricted funds or gifts and endowment income) awarded solely on the basis of academic achievement, merit, or any other non-need-based reason. When reporting questions H1 and H2, non-need-based aid that is used to meet need should be counted as need-based aid.

### Note: Suggested order of precedence for counting non-need money as need-based:

- Non-need institutional grants
   Non-need tuition waivers
   Non-need athletic awards
- 6. Non-need outside grants
- 7. Non-need student loans
- 8. Non-need parent loans

4.Non-need federal grants9.Non-need work5.Non-need state grants

**Non-need-based self-help aid:** Loans and jobs from institutional, state, or other sources for which a student need not demonstrate financial need to qualify.

**Private student loans:** A nonfederal loan made by a lender such as a bank, credit union or private lender used to pay for up to the annual cost of education, less any financial aid received.

**External scholarships and grants:** Scholarships and grants received from outside (private) sources that students bring with them (e.g., Kiwanis, National Merit scholarships). The institution may process paperwork to receive the dollars, but it has no role in determining the recipient or the dollar amount awarded.

Work study and employment: Federal and state work study aid, and any employment packaged by your institution in financial aid awards.

### H1. Aid Awarded to Enrolled Undergraduates

Enter total dollar amounts awarded to enrolled full-time and less than full-time degree-seeking undergraduates (using the same cohort reported in CDS Question B1, "total degree-seeking" undergraduates) in the following categories.

✓ If the data being reported are final figures for the 2022-2023 academic year, use the 2022-2023 academic year's CDS Question B1 Cohort.

✓ Include aid awarded to international students (i.e., those not qualifying for federal aid).

✓ Aid that is non-need-based but that was used to meet need should be reported in the need-based aid column.

✓ For a suggested order of precedence in assigning categories of aid to cover need, see the entry for "non-need-based scholarship or grant aid" on the last page of the definitions section.

### Do NOT include any aid related to the CARES Act or unique to the COVID-19 pandemic.

Indicate the academic year for which data are reported for items H1, H2, H2A, and H6 below:

2023-2024 Estimated

Which needs-analysis methodology does your institution use in awarding institutional aid? (formerly CDS - H3)

Federal methodology (FM)

H1. Aid Awarded to Enrolled Undergraduates		<b>Need-Based</b> (Include non-need based aid use to meet need).	Non-Need-Based (Exclude non-need- based aid use to meet need).
	Federal	\$7,057,082.00	\$712,909.00
	<b>State</b> - all states, not only the state in which your institution is located	\$6,568,240.00	
Scholarships / Grants	<b>Instititutional</b> - Endowed scholarships, annual gifts and tuition funded grants, awarded by the college, excluding athletic aid and tuition waivers (which are reported below)	\$64,120,512.00	\$28,248,858.00
	Scholarships/grants from external		
	<b>SOURCES</b> (e.g. Kiwanis, National Merit) not awarded by the college		
	Total Scholarships/Grants	\$77,745,834.00	\$28,961,767.00
	Student loans from all sources (excluding parent loans)	\$6,112,424.00	\$2,756,152.00
	Federal Work-Study	\$1,836,115.00	
Self Help	State and other (e.g., institutional) work- study/employment (Note: excludes Federal Work/Study captured above)		
	Total Self-Help	\$7,948,539.00	\$2,756,152.00
	Parent Loans	\$1,922,919.00	\$3,506,043.00
MISC.	Tuition Waivers	\$190,666.00	\$275,140.00
	Athletic Awards		

### H2. Number of Enrolled Students Awarded Aid

List the number of degree-seeking full-time and less-than-full-time undergraduates who applied for and were awarded financial aid from any source.

- ✓ Aid that is non-need-based but that was used to meet need should be counted as need-based aid.
- ✓ Numbers should reflect the cohort awarded dollars reported in H1.
- ✓ In the chart below, students may be counted in more than one row, and full-time, first-time, first-year students should also be counted as full-time undergraduates.

✓ Do not include any aid related to the CARES Act or unique to the COVID-19 pandemic.

	Full-Time, First- Time, First-Year	Full-Time Undergrad. (Include Freshman)	Less Than Full- Time Undergrad.
<b>A.</b> Number of degree-seeking undergraduate students (CDS Item B1 if reporting on Fall 2023 cohort)	528	2644	187
<b>B.</b> Number of students in line <b>(A)</b> who applied for need- based financial aid	456	1922	90
<b>C.</b> Number of students in line <b>(B)</b> who were determined to have financial need	414	1759	84
<b>D.</b> Number of students in line <b>(C)</b> who were awarded any financial aid	414	1759	83
<b>E.</b> Number of students in line <b>(D)</b> who were awarded any need-based scholarship or grant aid	412	1756	82
F. Number of students in line (D) who were awarded any need-based self-help aid	219	923	31
<b>G.</b> Number of students in line <b>(D)</b> who were awarded any non-need-based scholarship or grant aid	61	261	2
<b>H.</b> Number of students in line <b>(D)</b> who need was fully met (exclude PLUS loans, unsubsidized loans, and private alternative loans)	68	290	2
I. On average, the percentage of need that was met of students who were awarded any need-based aid. Exclude any aid that was awarded in excess of need as well as any resources that were awarded to replace EFC (PLUS loans, unsubsidized loans, and private alternative loans).	87.0%	82.0%	37.0%

<b>J.</b> The average financial aid package of those in line <b>(D)</b> . Exclude any resources that were awarded to replace EFC (PLUS loans, unsubsidized loans, and private alternative loans).	\$51,229.00	\$48,214.00	\$20,672.00
<b>K.</b> Average need-based scholarship or grant award of those in line <b>(E)</b>	\$47,812.00	\$43,609.00	\$18,303.00
<b>L.</b> Average need-based self-help award (excluding PLUS loans, unsubsidized loans, and private alternative loans) of those in line <b>(F)</b>	\$4,042.00	\$5,528.00	\$5,172.00
<b>M.</b> Average need-based loan (excluding PLUS loans, unsubsidized loans, and private alternative loans) of those in line <b>(F)</b> who were awarded a need-based loan	\$3,270.00	\$4,347.00	\$4,224.00

### H2A. Number of Enrolled Students Awarded Non-Need-Based Scholarships and Grants

List the number of degree-seeking full-time and less-than-full-time undergraduates who had no financial need and who were awarded institutional non-need-based scholarship or grant aid.

✓ Numbers should reflect the cohort awarded the dollars reported in H1.

✓ In the chart below, students may be counted in more than one row, and full-time, first-time, first-year students should also be counted as full-time undergraduates.

✓ Do not include any aid related to the CARES Act or unique to the COVID-19 pandemic.

	Full-Time, First- Time, First-Year	Full-Time Undergrad. (Include Freshman)	Less Than Full- Time Undergrad.
<b>N.</b> Number of students in line <b>(A)</b> who had no financial need and who were awarded institutional non-need-based scholarship or grant aid (exclude those who were awarded athletic awards and tuition benefits)	113	830	86

<b>O.</b> Average dollar amount of institutional non-need-based scholarship and grant aid awarded to students in line <b>(N)</b>	\$29,083.00	\$29,357.00	\$12,254.00
P. Number of students in line (A) who were awarded an instutional non-need-based athletic scholarship or grant			
<ul> <li>Q. Average dollar amount of institutional non-need-based athletic scholarships and grants awarded to students in line</li> <li>(P)</li> </ul>			

The graduates and loan types to include and exclude in order to fill out CDS H4 and CDS H5 are listed below:

### INCLUDE:

✓ 2023 undergraduate class = all students who started at your institution as first-time students and received a bachelor's degree between July 1, 2022 and June 30, 2023.


- ✓ Only loans made to students who borrowed while enrolled at your institution.
- ✓ Co-signed loans.

### EXCLUDE:

- Students who transferred in.
- Money borrowed at other institutions.
- Parent loans.
- Students who did not graduate or who graduated with another degree or certificate (but no bachelor's degree).
- Any aid related to the CARES Act or unique to the COVID-19 pandemic.

### H4. 2023 Undergraduate Class

Provide the number of students in the 2023 undergraduate class who started at your institution as first-time students and received a bachelor's degree between July 1, 2022 and June 30, 2023. Exclude students who transferred into your institution.



### H5. Number/Percent Borrowers and Average Borrowed Amount

Provide the number and percent of students in class (defined in H4 above) borrowing from federal, non-federal, and any loan sources, and the average (or mean) amount borrowed in the table below.

The "average per-undergraduate-borrower cumulative principal borrowed" is designed to provide better information about student borrowing from federal and nonfederal (institutional, state, commercial) sources.

The numbers, percentages, and averages for each row should be based only on the loan source specific for the particular row. For example, the federal loans average (Row B) should only be the cumulative average of federal loans and the private loans average (Row E) should only the cumulative average of private loans.

Source/Type of Loan	Number in the class (defined in H4 above) who borrowed from the types of loans specific in the first column	Percent of the class (defined above) who borrowed from the types of loans specified in the first column (nearest 1%)	Average per- undergraduate- borrower cumulative principal borrowed from the types of loans specific in the first column (nearest \$1)
<b>A.</b> Any loan program: Federal Perkins, Federal Stafford Subsidized and Unsubsidized, institutional, state, private loans that your institution is aware of, etc. Include both Federal Direct Student Loans and Federal Family Education Loans.	226	53%	\$30,454
<b>B.</b> Federal loan programs: Federal Perkins, Federal Stafford Subsidized and Unsubsidized. Include both Federal Direct Student Loans and Federal Family Education Loans.	217	51%	\$23,620
<b>C.</b> Institutional loan program	5	1%	\$13,848

D. State loan programs			
E. Private student loans made by a bank or lender	42	10%	\$40,183

### H6. Aid to Undergraduate Degree-Seeking Nonresidents

Report numbers and dollar amounts for the same academic year as checked in item H1. *H1 Response:* 2023-2024 Estimated

Indicate your institution's policy regarding institutional scholarship and grant aid for undergraduate degree-seeking nonresidents:

☑ Institutional need-based scholarship or grant aid is available

 $\ensuremath{\boxdot}$  Institutional non-need-based scholarship or grant aid is available

☑ Institutional scholarship and grant aid is not available

If institutional financial aid is available for undergraduate degree-seeking nonresidents, provide the number of undergraduate degree-seeking nonresidents who were awarded need-based or non-need-based aid:

Average dollar amount of institutional financial aid awarded to undergraduate degreeseeking nonresidents:

Total dollar amount of institutional financial aid awarded to undergraduate degree-seeking nonresidents:

\$25,131.00	

\$9,851,161.00

H7. Process for Nonresident First-Year Students

Select all financial aid forms that nonresident first-year financial aid applicants must submit:

□ Institution's own financial aid form

 $\Box$  CSS Profile

☑ Other; please specify.

International Student Certification of Finances Other:

### H8. Process for First-Year Students

Select all financial aid forms domestic first-year financial aid applicants must submit:

FAFSA

State aid form

□ Institution's own financial aid form

 $\Box$  CSS Profile

Business/Farm Supplement

10/1

□ Other; please enter below.

Other:

### H9. Filing Dates for First-Year Students

Does institution have a deadline for filing required financial aid forms for first-year students? No Select "no" if there is no deadline and applications are processed on a rolling basis.

Priority date for filing required financial aid forms: (MM/DD)

Deadline for filing required financial aid forms: (MM/DD)

### H10. Notification Dates for First-Year Students

Please enter the date for only one response below based on whether students are notified on a certain date or notified on a rolling basis.

Students are notificed on or about (date): (MM/DD)	2/15
Students are notified on a rolling basis starting (date): (MM/DD)	2/15

### H11. Reply Dates for First-Year Students

Students must reply by (date): (MM/DD)



or within (number) of weeks of notification:



### H12. Types of Aid Available - Loans

Please select all types of aid available to undergraduates at your institution:

Direct Subsidized Stafford Loans	Federal Nursing Loans	
☑ Direct Unsubsidized Stafford Loans □ State Loans		
☑ Direct PLUS Loans	☑ College/University loans from institutional fu	nds
Federal Perkins Loans	☑ Other Please specify:	Loans from private lender

### H13. Types of Aid Available - Need-Based Scholarships and Grants

Please select all types of aid available to undergraduates at your institution:

🗵 Federal Pell	College/University scholarship or grant aid from institutional fun		
☑ SEOG	United Negro College Fund		
☑ State scholarship/grants	□ Federal Nursing S	Scholarship	
Private scholarships	□ Other	Please specify:	

H14. Criteria Used in Awarding Institutional Aid Please select all criteria used in <u>awarding non-need based institutional aid</u>:

Academics	□ Job skills	Music/drama
Alumni affiliation	☑ ROTC	□ Religious affiliation
□ Art	☑ Leadership	□ State/district residency
□ Athletics	Minority status	


### H14. Criteria Used in Awarding Institutional Aid

Please select all criteria used in <u>awarding need-based institutional aid</u>:

Academics	□ Job skills	□ Music/drama
□ Alumni affiliation		□ Religious affiliation
□Art	☑ Leadership	□ State/district residency
□ Athletics	□ Minority status	

### H15. Affordable Policies

If your institution has recently implemented any major financial aid policy, program, or initive to make your institution more affordable to incoming students such as replacing loans with grants, or waiving costs for families below a certain income level, please provide the details below:



### **END OF SECTION H**

### I. INSTRUCTIONAL FACULTY AND CLASS SIZE

## I-1. Please report the number of instructional faculty members in each category for Fall 2023. Include faculty who are on your institution's payroll on the census date your institution uses for IPEDS/AAUP.

The following definition of full-time instructional faculty is used by the American Association of University Professors (AAUP) in its annual Faculty Compensation Survey (the part time definitions are not used by AAUP). Instructional Faculty is defined as those members of the instructional-research staff whose major regular assignment is instruction, including those with released time for research. Use the chart below to determine inclusions and exclusions:

		Full-time	Part-time
A	Instructional faculty in preclinical and clinical medicine, faculty who are not paid (e.g., those who donate their services or are in the military), or research-only faculty, post-doctoral fellows, or pre-doctoral fellows	Exclude	Include only if they teach one or more non- clinical credit courses
в	Administrative officers with titles such as dean of students, librarian, registrar, coach, and the like, even though they may devote part of their time to classroom instruction and may have faculty status	Exclude	Include if they teach one or more non- clinical credit courses
С	Other administrators/staff who teach one or more non-clinical credit courses even though they do not have faculty status	Exclude	Include
D	Undergraduate or graduate students who assist in the instruction of courses, but have titles such as teaching assistant, teaching fellow, and the like	Exclude	Exclude
Е	Faculty on sabbatical or leave with pay	Include	Exclude
F	Faculty on leave without pay	Exclude	Exclude
G	Replacement faculty for faculty on sabbatical leave or leave with pay	Exclude	Include

*Full-time instructional faculty:* faculty employed on a full-time basis for instruction (including those with released time for research)

**Part-time instructional faculty:** Adjuncts and other instructors being paid solely for part-time classroom instruction. Also includes full-time faculty teaching less than two semesters, three quarters, two trimesters, or two four-month sessions. Employees who are not considered full-time instruction faculty but who teach one or more non-clinical credit courses may be counted as part-time faculty.

*Minority faculty:* includes faculty who designate themselves as Black, non-Hispanic; American Indian or Alaska Native; Asian, Native Hawaiian or other Pacific Islander, or Hispanic.

**Doctorate:** includes such degrees as Doctor of Philosophy, Doctor of Education, Doctor of Juridical Science, and Doctor of Public Health in any field such as arts, sciences, education, engineering, business, and public administration. Also includes terminal degrees formerly designated as "first professional," including dentistry (DDS or DMD), medicine (MD), optometry (OD), osteopathic medicine (DO), pharmacy (DPharm or BPharm), podiatric medicine (DPM), veterinary medicine (DVM), chiropractic (DC or DCM), or law (JD).

Terminal master's degree: a master's degree that is considered the highest degree in a field: example, M. Arch (in architecture) and MFA (master of fine arts in art or theater).

I-1.			Full-Time	Part-Time	Total
	Α	Total number of instructional faculty	359	264	623
	В	Total number who are members of minority groups	85	47	132
	С	Total number who are women	106	89	195
	D	Total number who are men	253	175	428
	Е	Total number who are nonresidents (international)	40	8	48
	F	Total number with doctorate, or other terminal degree	333	156	489
	G	Total number whose highest degree is a master's but not a terminal master's	19	54	73
	Н	Total number whose highest degree is a bachelor's	5	38	43
	I	Total number whose highest degree is unknown or other (Note: Items f, g, h, and i must sum up to item a.)	2	16	18
	J	Total number in stand-alone graduate/professional programs in which faculty teach virtually only graduate-level students	68	85	153

### I-2. Student to Faculty Ratio

Report the Fall 2023 ratio of full-time equivalent students (full-time plus 1/3 part time) to full-time equivalent instructional faculty (full time plus 1/3 part time). In the ratio calculations, exclude both faculty and students in stand-alone graduate or professional programs such as medicine, law, veterinary, dentistry, social work, business, or public health in which faculty teach virtually only graduate level

• Do not count undergraduate or graduate student teaching assistants as faculty.

Fall 2023 Student to Faculty ratio	17	to 1	(based on	5942	students

and 355 faculty).

#### I-3. Undergraduate Class Size

In the table below, please use the following definitions to report information about the size of classes and class sections offered in the Fall 2023 term.

Please include classes that have been moved online in response to the COVID-19 pandemic.

*Class Sections:* A class section is an organized course offered for credit, identified by discipline and number, meeting at a stated time or times in a classroom or similar setting, and not a subsection such as a laboratory or discussion session. Undergraduate class sections are defined as any sections in which at least one degree-seeking undergraduate student is enrolled for credit. Exclude distance learning classes and noncredit classes and individual instruction such as dissertation or thesis research, music instruction, or one-to-one readings. Exclude students in independent study, co-operative programs, internships, foreign language taped tutor sessions, practicums, and all students in one-on-one classes. Each class section should be counted only once and should not be duplicated because of course catalog cross-listings.

**Class Subsections:** A class subsection includes any subsection of a course, such as laboratory, recitation, and discussion subsections that are supplementary in nature and are scheduled to meet separately from the lecture portion of the course. Undergraduate subsections are defined as any subsections of courses in which degree-seeking undergraduate students enrolled for credit. As above, exclude noncredit classes and individual instruction such as dissertation or thesis research, music instruction, or one-to-one readings. Each class subsection should be counted only once and should not be duplicated because of cross-listings.

Using the above definitions, please report for each of the following class-size intervals the number of *class sections* and *class subsections* offered in Fall 2023. For example, a lecture class with 800 students who met at another time in 40 separate labs with 20 students should be counted once in the "100+" column in the class section column and 40 times under the "20-29" column of the class subsections table.

#### Number of Class Sections with Undergraduates Enrolled

	2-9	10-19	20-29	30-39	40-49	50-99	100+	Total
CLASS SECTIONS	107	127	94	77	31	38	9	483
-	-	-	-	-	-			
	2-9	10-19	20-29	30-39	40-49	50-99	100+	Total
CLASS SUB- SECTIONS	8	6	1	1	0	0	0	16

#### Undergraduate Class Size (provide numbers)

### J. Disciplinary areas of DEGREES CONFERRED

### J1 Degrees conferred between July 1, 2022 and June 30, 2023

For each of the following discipline areas, provide the percentage of diplomas/certificates, associate, and bachelor's degrees awarded. To determine the percentage, use majors, not headcount (e.g., students with one degree but a double major will be represented twice). Calculate the percentage from your institution's IPEDS Completions by using the sum of 1st and 2nd majors for each CIP code as the numerator and the sum of the Grand Total by 1st Majors and the Grand Total by 2nd major as the denominator. If you prefer, you can compute the percentages using 1st majors only.

Category	Diploma/Certificates	Associate	Bachelor's	CIP 2020 Categories to Include
Agriculture			14.00%	01
Natural resources and conservation				03
Architecture				04
Area, ethnic, and gender studies				05
Communication/journalism				09
Communication technologies				10
Computer and information sciences			24.00%	11
Personal and culinary services				12
Education				13
Engineering			43.00%	14
Engineering technologies			3.00%	15
Foreign languages, literatures, and linguistics				16
Family and consumer sciences				19
Law/legal studies				22
English				23
Liberal arts/general studies				24
Library science				25
Biological/life sciences			3.00%	26
Mathematics and statistics			2.00%	27
Military science and military technologies				28 & 29
Interdisciplinary studies				30
Parks and recreation				31
Philosophy and religious studies				38
Theology and religious vocations				39
Physical sciences			4.00%	40
Science technologies				41
Psychology			3.00%	42
Homeland Security, law enforcement, firefighting,				43
Public administration and social services				44
Social sciences			1.00%	45
Construction trades				46
Mechanic and repair technologies				47
Precision production				48
Transportation and materials moving				49
Visual and performing arts				50
Health professions and related programs			1.00%	51
Business/marketing			2.00%	52
History				54
Other				
TOTAL (should = 100%)	0.00%	0.00%	100%	

### **Common Data Set Definitions**

All definitions related to the financial aid section appear at the end of the Definitions document.

Items preceded by an asterisk (\*) represent definitions agreed to among publishers which do not appear on the CDS document but may be present on individual publishers' surveys.

Additional guidance for some terms, particularly those common with the IPEDS survey, may be found here: https://surveys.nces.ed.gov/ipeds/public/glossary

\*Academic advisement: Plan under which each student is assigned to a faculty member or a trained adviser, who, through regular meetings, helps the student plan and implement immedi Accelerated program: Completion of a college program of study in fewer than the usual number of years, most often by attending summer sessions and carrying extra courses during the Admitted student: Applicant who is offered admission to a degree-granting program at your institution.

\*Adult student services: Admission assistance, support, orientation, and other services expressly for adults who have started college for the first time, or who are re-entering after a lapse

Applicant (first-time, first year): An individual who has fulfilled the institution's requirements to be considered for admission (including payment or waiving of the application fee, if any) and who has been notified of one of the following actions: admission, nonadmission, placement on waiting list, or application withdrawn (by applicant or institution).

Application fee: That amount of money that an institution charges for processing a student's application for acceptance. This amount is not creditable toward tuition and required fees, no Asian: A person having origins in any of the original peoples of the Far East, Southeast Asia, or the Indian subcontinent, including, for example, Cambodia, China, India, Japan, Korea, M Associate degree: An award that normally requires at least two but less than four years of full-time equivalent college work.

Bachelor's degree: An award (baccalaureate or equivalent degree, as determined by the Secretary of the U.S. Department of Education) that normally requires at least four years but not more than five years of full-time equivalent college-level work. This includes ALL bachelor's degrees conferred in a five-year cooperative (work-study plan) program. (A cooperative plan Black or African American: A person having origins in any of the black racial groups of Africa.

Board (charges): Assume average cost for 19 meals per week or the maximum meal plan. DOOKS and supplies (COSIS): Average cost of DOOKS and supplies. Do not include unusual costs for special groups of students (e.g., engineering or art majors), unless they constitute the

Calendar system: The method by which an institution structures most of its courses for the academic year. Campus initiatry: Rengious student organizations (denominational or nondenominational) devoted to fostering rengious ine on conege campuses. May also refer to Campus Crusade national Chris

\*Career and placement services: A range of services, including (often) the following: coordination of visits of employers to campus; aptitude and vocational testing; interest inventories, personal counseling; help in resume writing, interviewing, launching the job search; listings for those students desiring employment and those seeking permanent positions; **Carnegie units:** One year of study or the equivalent in a secondary school subject.

Certificate: See Postsecondary award, certificate, or diploma.

Class rank: The relative numerical position of a student in his or her graduating class, calculated by the high school on the basis of grade-point average, whether weighted or unweighted. College-preparatory program: Courses in academic subjects (English, history and social studies, foreign languages, mathematics, science, and the arts) that stress preparation for college Common Application: The standard application form distributed by the National Association of Secondary School Principals for a large number of private colleges who are members of the \*Community service program: Referral center for students wishing to perform volunteer work in the community or participate in volunteer activities coordinated by academic department Commuter: A student who lives off campus in housing that is not owned by, operated by, or affiliated with the college. This category includes students who commute from home and stud Comprehensive transition and postsecondary program for students with intellectual disabilities: Programs designed to support postsecondary students with intellectual disabilities of Clock hour: A unit of measure that represents an hour of scheduled instruction given to students. Also referred to as contact hour.

Continuous basis (for program enrollment): A calendar system classification that is used by institutions that enroll students at any time during the academic year. For example, a cosmetology school or a word processing school might allow students to enroll and begin studies at various times, with no requirement that classes begin on a certain date.

Cooperative education program: A program that provides for alternate class attendance and employment in business, industry, or government.

Cooperative housing: College-owned, -operated, or -affiliated housing in which students share food and housing expenses and participate in household chores to reduce living expenses. \*Counseling service: Activities designed to assist students in making plans and decisions related to their education, career, or personal development.

Credit: Recognition of attendance or performance in an instructional activity (course or program) that can be applied by a recipient toward the requirements for a degree, diploma, certific: Credit course: A course that, if successfully completed, can be applied toward the number of courses required for achieving a degree, diploma, certificate, or other recognized postsecond; Credit hour: A unit of measure representing an hour (50 minutes) of instruction over a 15-week period in a semester or trimester system or a 10-week period in a quarter system. It is appl Cross-registration: A system whereby students enrolled at one institution may take courses at another institution without having to apply to the second institution.

Deferred admission: The practice of permitting admitted students to postpone enrollment, usually for a period of one academic term or one year.

Degree: An award conferred by a college, university, or other postsecondary education institution as official recognition for the successful completion of a program of studies. Degree-seeking students: Students enrolled in courses for credit who are recognized by the institution as seeking a degree or recognized postsecondary credential. At the undergraduate le \*Developmental services: Instructional courses designed for students deficient in the general competencies necessary for a regular postsecondary curriculum and educational setting. Differs by program (calendar system): A calendar system classification that is used by institutions that have occupational/vocational programs of varying length. These schools may enroll students at specific times depending on the program desired. For example, a school might offer a two-month program in January, March, May, September, and November; and a Diploma: See Postsecondary award, certificate, or diploma.

Distance learning: An option for earning course credit at off-campus locations via cable television, internet, satellite classes, videotapes, correspondence courses, or other means. Doctor's degree-research/scholarship: A Ph.D. or other doctor's degree that requires advanced work beyond the master's level, including the preparation and defense of a dissertation based on original research, or the planning and execution of an original project demonstrating substantial artistic or scholarly achievement. Some examples of this type of degree may Doctor's degree-professional practice: A doctor's degree that is conferred upon completion of a program providing the knowledge and skills for the recognition, credential, or license required for professional practice. The degree is awarded after a period of study such that the total time to the degree, including both pre-professional and professional preparation, equals at least six full-time equivalent academic years. Some of these degrees were formerly classified as "first-professional" and may include: Chiropractic (D.C. or D.C.M.); Dentistry (D.D.S. Doctor's degree-other: A doctor's degree that does not meet the definition of a doctor's degree - research/scholarship or a doctor's degree - professional practice. Double major: Program in which students may complete two undergraduate programs of study simultaneously.

Dual enrollment: A program through which high school students may enroll in college courses while still enrolled in high school. Students are not required to apply for admission to the co Early action plan: An admission plan that allows students to apply and be notified of an admission decision well in advance of the regular notification dates. If admitted, the candidate is r Early admission: A policy under which students who have not completed high school are admitted and enroll full time in college, usually after completion of their junior year.

Early decision plan: A plan that permits students to apply and be notified of an admission decision (and financial aid offer if applicable) well in advance of the regular notification date. Applicants agree to accept an offer of admission and, if admitted, to withdraw their applications from other colleges. There are three possible decisions for early decision applicants: English as a Second Language (ESL): A course of study designed specifically for students whose native language is not English.

Exchange student program-domestic: Any arrangement between a student and a college that permits study for a semester or more at another college in the United States without extend External degree program: A program of study in which students earn credits toward a degree through independent study, college courses, proficiency examinations, and personal experie Extracurricular activities (as admission factor): Special consideration in the admissions process given for participation in both school and nonschool-related activities of interest to the

First-time student: A student attending any institution for the first time at the level enrolled. Includes students enrolled in the fall term who attended a postsecondary institution for the first time at the same level in the prior summer term. Also includes students who entered with advanced standing (college credit earned before graduation from high school).

First-time, first-year student: A student attending any institution for the first time at the undergraduate level. Includes students enrolled in the fall term who attended college for the first First-year student: A student who has completed less than the equivalent of 1 full year of undergraduate work; that is, less than 30 semester hours (in a 120-hour degree program) or less Food and housing (charges)—on campus: Assume double occupancy in institutional housing and 19 meals per week (or maximum meal plan).

Full-time student (undergraduate): A student enrolled for 12 or more semester credits, 12 or more quarter credits, or 24 or more clock hours a week each term.

Geographical residence (as admission factor): Special consideration in the admission process given to students from a particular region, state, or country of residence. Grade-point average (academic high school GPA): The sum of grade points a student has earned in secondary school divided by the number of courses taken. The most common system of assigning numbers to grades counts four points for an A, three points for a B, two points for a C, one point for a D, and no points for an E or F. Unweighted GPA's assign the same weight to each course. Weighting gives students additional points for their grades in advanced or honors courses.

Graduate student: A student who holds a bachelor's or equivalent, and is taking courses at the post-baccalaureate level.

\*Health services: Free or low cost on-campus primary and preventive health care available to students.

High school diploma or recognized equivalent: A document certifying the successful completion of a prescribed secondary school program of studies, or the attainment of satisfactory scheme terms of the successful completion of a prescribed secondary school program of studies, or the attainment of satisfactory scheme terms of the second s

Honors program: Any special program for very able students offering the opportunity for educational enrichment, independent study, acceleration, or some combination of these. Independent study: Academic work chosen or designed by the student with the approval of the department concerned, under an instructor's supervision, and usually undertaken outside or In-state tuition: The tuition charged by institutions to those students who meet the state's or institution's residency requirements.

International student: See Nonresident.

International student group: Student groups that facilitate cultural dialogue, support a diverse campus, assist international students in acclimation and creating a social network. Internship: Any short-term, supervised work experience usually related to a student's major field, for which the student earns academic credit. The work can be full- or part-time, on- or o \*Learning center: Center offering assistance through tutors, workshops, computer programs, or audiovisual equipment in reading, writing, math, and skills such as taking notes, managing

\*Legal services: Free or low cost legal advice for a range of issues (personal and other).

Liberal arts/career combination: Program in which a student earns undergraduate degrees in two separate fields, one in a liberal arts major and the other in a professional or specialized: Living learning community: Residential programs that allow students to interact with students who share common interests. In addition to living together, students may also participate ir Master's degree: An award that requires the successful completion of a program of study of generally one or two full-time equivalent academic years of work beyond the bachelor's degree. Some of these degrees, such as those in Theology (M.Div., M.H.L./Rav) that were formerly classified as "first-professional", may require more than two full-time equivalent academic years of work.

Minority affiliation (as admission factor): Special consideration in the admission process for members of designated racial/ethnic minority groups.

\*Minority student center: Center with programs, activities, and/or services intended to enhance the college experience of students of color.

Model United Nations: A simulation activity focusing on conflict resolution, globalization, and diplomacy. Assuming roles as foreign ambassadors and "delegates," students conduct rese

Native Hawaiian or Other Pacific Islander: A person having origins in any of the original peoples of Hawaii, Guam, Samoa, or other Pacific Islands.

\*New student orientation: Orientation addressing the academic, social, emotional, and intellectual issues involved in beginning college. May be a few hours or a few days in length; at sor Nonresident: A person who is not a citizen or national of the United States and who is in this country on a visa or temporary basis and does not have the right to remain indefinitely. \*On-campus day care: Licensed day care for students' children (usually age 3 and up); usually for a fee.

**Open admission:** Admission policy under which virtually all secondary school graduates or students with GED equivalency diplomas are admitted without regard to academic record, test **Other expenses (costs):** Include average costs for clothing, laundry, entertainment, medical (if not a required fee), and furnishings.

Out-of-state tuition: The tuition charged by institutions to those students who do not meet the institution's or state's residency requirements.

Part-time student (undergraduate): A student enrolled for fewer than 12 credits per semester or quarter, or fewer than 24 clock hours a week each term.

Permanent Resident or other eligible non-citizen: A person who is not a citizen or national of the United States and who has been admitted as a legal immigrant for the purpose of obtaining permanent resident status (and who holds either a registration card [Form I-551 or I-151], a Temporary Resident Card [Form I-688], or an Arrival-Departure Record [Form I-94] with a notation that conveys legal immigrant status, such as Section 207 Refugee, Section 208 Asylee, Conditional Entrant Parolee or Cuban-Haitian).

\*Personal counseling: One-on-one or group counseling with trained professionals for students who want to explore personal, educational, or vocational issues.

Post-baccalaureate certificate: An award that requires completion of an organized program of study requiring 18 credit hours beyond the bachelor's; designed for persons who have com Post-master's certificate: An award that requires completion of an organized program of study of 24 credit hours beyond the master's degree but does not meet the requirements of acade Postsecondary award, certificate, or diploma: Includes the following three IPEDS definitions for postsecondary awards, certificates, and diplomas of varying durations and credit/contac

Less Than 1 Academic Year : Requires completion of an organized program of study at the postsecondary level (below the baccalaureate degree) in less than 1 academic year (2 semester:

At Least 1 But Less Than 2 Academic Years: Requires completion of an organized program of study at the postsecondary level (below the baccalaureate degree) in at least 1 but less than 2 full-time equivalent academic years, or designed for completion in at least 30 but less than 60 credit hours, or in at least 900 but less than 1,800 clock hours.

At Least 2 But Less Than 4 Academic Years: Requires completion of an organized program of study at the postsecondary level (below the baccalaureate degree) in at least 2 but less than 4 full-time equivalent academic years, or designed for completion in at least 60 but less than 120 credit hours, or in at least 1,800 but less than 3,600 clock hours.

Private institution: An educational institution controlled by a private individual(s) or by a nongovernmental agency, usually supported primarily by other than public funds, and operated | Private for-profit institution: A private institution in which the individual(s) or agency in control receives compensation, other than wages, rent, or other expenses for the assumption of 1 Private nonprofit institution: A private institution in which the individual(s) or agency in control receives no compensation, other than wages, rent, or other expenses for the assumption of Proprietary institution: See Private for-profit institution.

Public institution: An educational institution whose programs and activities are operated by publicly elected or appointed school officials, and which is supported primarily by public fund Quarter calendar system: A calendar system in which the academic year consists of three sessions called quarters of about 12 weeks each. The range may be from 10 to 15 weeks. There Race/ethnicity: Category used to describe groups to which individuals belong, identify with, or belong in the eyes of the community. The categories do not denote scientific definitions of Race/ethnicity unknown: Category used to classify students or employees whose race/ethnicity is not known and whom institutions are unable to place in one of the specified racial/ethnic

#### Common Data Set 2023-2024

**Recognized Postsecondary Credential:** Includes both Title IV eligible degrees, certificates, and other recognized postsecondary credentials. Any credential that is received after completion of a program that is eligible for Title IV federal student aid. Credentials that are awarded to recognize an individual's attainment of measurable technical or industry/occupational skills necessary to obtain employment or advance within an industry occupation. (Generally based on standards developed or endorsed by employers or industry associations).

Religious affiliation/commitment (as admission factor): Special consideration given in the admission process for affiliation with a certain church or faith/religion, commitment to a relig \*Religious counseling: One-on-one or group counseling with trained professionals for students who want to explore religious problems or issues.

Required fees: Fixed sum charged to students for items not covered by tuition and required of such a large proportion of all students that the student who does NOT pay is the exception. I Secondary school record (as admission factor): Information maintained by the secondary school that may include such things as the student's high school transcript, class rank, GPA, an Semester calendar system: A calendar system that consists of two semesters during the academic year with about 16 weeks for each semester of instruction. There may be an additional s Student-designed major: A program of study based on individual interests, designed with the assistance of an adviser.

Study abroad: Any arrangement by which a student completes part of the college program studying in another country. Can be at a campus abroad or through a cooperative agreement wit

\*Summer session: A summer session is shorter than a regular semester and not considered part of the academic year. It is not the third term of an institution operating on a trimester system or the fourth term of an institution operating on a quarter calendar system. The institution may have 2 or more sessions occurring in the summer months. Some schools, such as vocational and beauty schools, have year-round classes with no separate summer session.

Talent/ability (as admission factor): Special consideration given to students with demonstrated talent/abilities in areas of interest to the institution (e.g., sports, the arts, languages, etc.). Teacher certification program: Program designed to prepare students to meet the requirements for certification as teachers in elementary, middle/junior high, and secondary schools. Transfer applicant: An individual who has fulfilled the institution's requirements to be considered for admission (including payment or waiving of the application fee, if any) and who has

Transfer student: A student entering the institution for the first time but known to have previously attended a postsecondary institution at the same level (e.g., undergraduate). The student Transportation (costs): Assume two round trips to student's hometown per year for students in institutional housing or daily travel to and from your institution for commuter students. Trimester calendar system: An academic year consisting of 3 terms of about 15 weeks each.

Tuition: Amount of money charged to students for instructional services. Tuition may be charged per term, per course, or per credit.

\*Tutoring: May range from one-on-one tutoring in specific subjects to tutoring in an area such as math, reading, or writing. Most tutors are college students; at some colleges, they are spe

Unit: a standard of measurement representing hours of academic instruction (e.g., semester credit, quarter credit, clock hour).

Undergraduate: A student enrolled in a four- or five-year bachelor's degree program, an associate degree program, or a vocational or technical program below the baccalaureate.

Undergraduate Research: Opportunities offered to undergraduate students to make original contributions in an academic discipline via the exploration of a specific research topic. Resear \*Veteran's counseling: Helps veterans and their dependents obtain benefits for their selected program and provides certifications to the Veteran's Administration. May also provide perso \*Visually impaired: Any person whose sight loss is not correctable and is sufficiently severe as to adversely affect educational performance.

Volunteer work (as admission factor): Special consideration given to students for activity done on a volunteer basis (e.g., tutoring, hospital care, working with the elderly or disabled) as Wait list: List of students who meet the admission requirements but will only be offered a place in the class if space becomes available.

Weekend college: A program that allows students to take a complete course of study and attend classes only on weekends.

White: A person having origins in any of the original peoples of Europe, the Middle East, or North Africa.

\*Women's center: Center with programs, academic activities, and/or services intended to promote an understanding of the evolving roles of women.

Work experience (as admission factor): Special consideration given to students who have been employed prior to application, whether for relevance to major, demonstration of employm

#### **Financial Aid Definitions**

External scholarships and grants: Scholarships and grants received from outside (private) sources that students bring with them (e.g., Kiwanis, National Merit scholarships). The institut

Financial aid applicant: Any applicant who submits any one of the institutionally required financial aid applications/forms, such as the FAFSA.

Indebtedness: Aggregate dollar amount borrowed through any loan program (federal, state, subsidized, unsubsidized, private, etc.; excluding parent loans) while the student was enrolled a

Institutional scholarships and grants: Endowed scholarships, annual gifts and tuition funded grants for which the institution determines the recipient.

Financial need: As determined by your institution using the federal methodology and/or your institution's own standards.

Need-based aid: College-funded or college-administered award from institutional, state, federal, or other sources for which a student must have financial need to qualify. This includes bot

Need-based scholarship or grant aid: Scholarships and grants from institutional, state, federal, or other sources for which a student must have financial need to qualify.

Need-based self-help aid: Loans and jobs from institutional, state, federal, or other sources for which a student must demonstrate financial need to qualify.

Non-need-based scholarship or grant aid: Scholarships and grants, gifts, or merit-based aid from institutional, state, federal, or other sources (including unrestricted funds or gifts and endowment income) awarded solely on the basis of academic achievement, merit, or any other non-need-based reason. When reporting questions H1 and H2, non-need-based aid that is used to meet need should be counted as need-based aid.

#### Note: Suggested order of precedence for counting non-need money as need-based:

- 1. Non-need institutional grants
- 2. Non-need tuition waivers
- 3. Non-need athletic awards
- 4. Non-need federal grants
- 5. Non-need state grants
- 6. Non-need outside grants

- 7. Non-need student loans
- 8. Non-need parent loans
- 9. Non-need work

Non-need-based self-help aid: Loans and jobs from institutional, state, or other sources for which a student need not demonstrate financial need to qualify.

Work study and employment: Federal and state work study aid, and any employment packaged by your institution in financial aid awards.

Common Data Set 2023-2024

ied toward the total number of hours needed for completing the requirements of a degree, diploma, certificate, or recognized postsecondary credential.

time in the prior summer term. Also includes students who entered with advanced standing (college credits earned before graduation from high school).

Common Data Set 2023-2024